



# EXCEL | MATE MSD Manual Service Disconnect

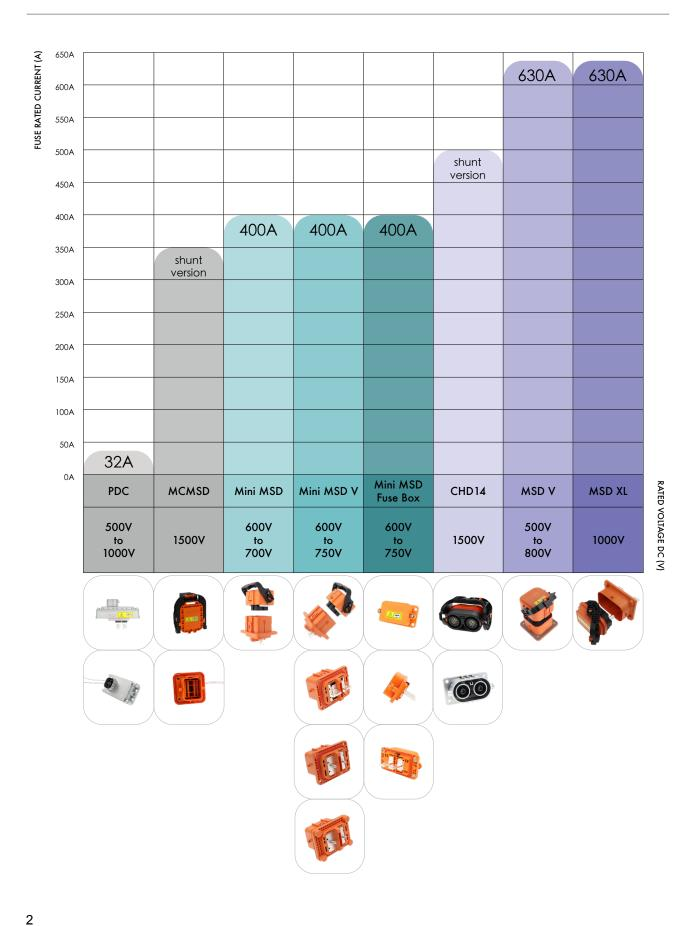
www.amphenolpcd.com.cn



## CONTENTS

PDC
PRODUCT DIMENSIONS 4
HOW TO ORDER   PDC 7
MCMSD
PRODUCT DIMENSIONS 9
MINI MSD 10
PRODUCT DIMENSIONS 11
HOW TO ORDER   MINI MSD 13
MINI MSD V 14
HOW TO ORDER   MINI MSD V 15
MINI MSD FUSE BOX 16
PRODUCT DIMENSIONS 17
HOW TO ORDER   MINI MSD FUSE BOX 18
MSD 19
PRODUCT DIMENSIONS 20
HOW TO ORDER   MSD 22
MSD V
HOW TO ORDER   MSD V 24
MSD XL
PRODUCT DIMENSIONS
HOW TO ORDER   MSD XL
CHD14 2-PIN SHUNT VERSION
PRODUCT DIMENSIONS

#### EXCEL|MATE MSD



#### EXCELIMATE PDC - TECHNICAL CHARACTERISTICS






# KEY FEATURE

Waterproof (unmated socket): IP67

#### DESCRIPTION

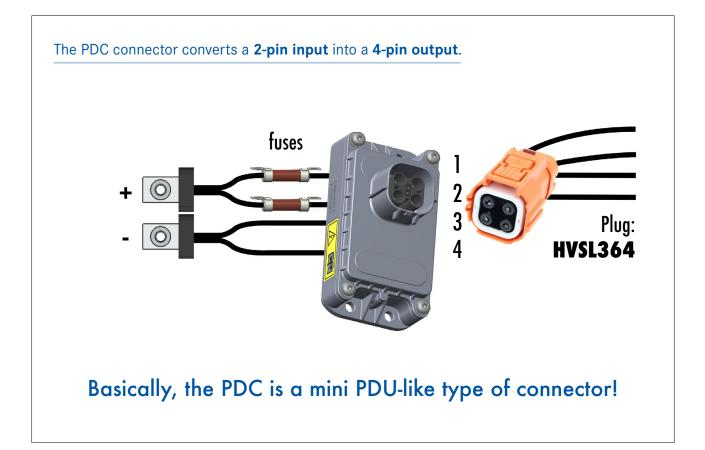
This Power Distribution Connector (PDC) finds its best use in the case where the PDU is already fully integrated into the Battery Pack. Without a PDC, we would need to entirely disassemble the Battery Pack to replace a blown fuse. However, using a PDC with removable fuses makes the replacement of blown fuses much more accessible and effortless.

ELECTRICAL			
Fuse:	15A, 20A, 25A, 30A, 35A, 40A, 50A, 60A		
Rated current:	8A to 32A		
Rated voltage:	500V, 750V, 1000V		
Wire range:	2.5, 4, and 6 mm <sup>2</sup>		
ENVIRONMENTAL			
Ambient temperature:	40 to 70°C		
Waterproof (mated):	IP67, IP6K9K		
Waterproof (unmated socket):	IP67		
MATERIAL			
Housing:	Metallic		

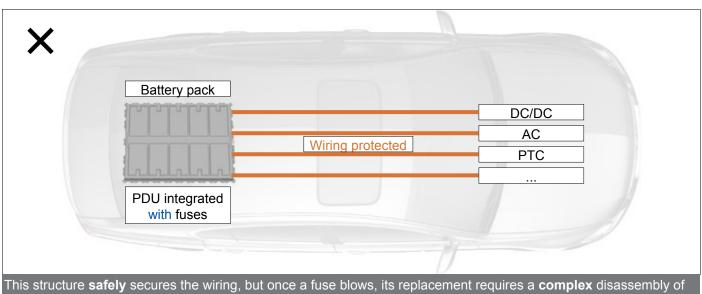


#### BATTERY PACK TO MAIN POWER DISTRIBUTION UNIT - HIGH POWER AUXILIARIES



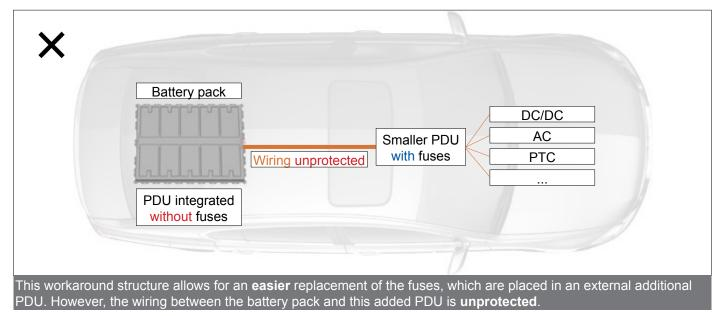


## Basic structure

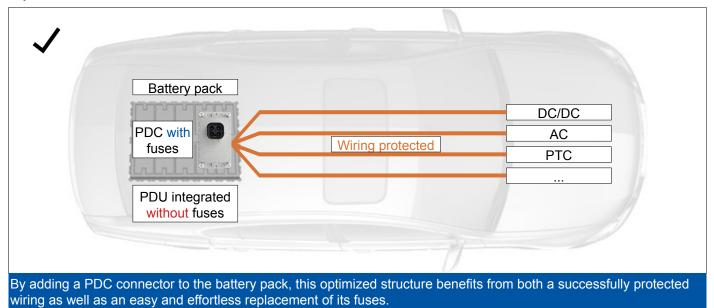


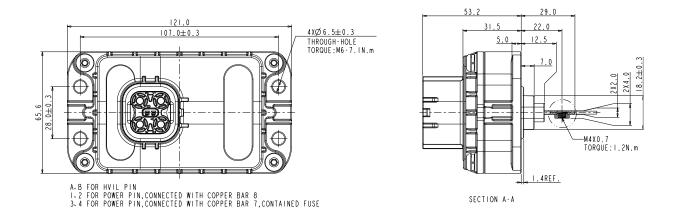
the whole battery pack.

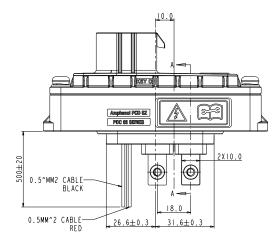
## Workaround structure

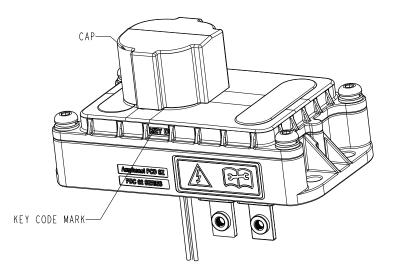


## **Optimized structure**









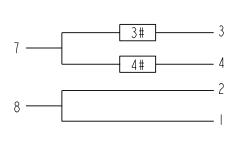
6

#### HOW TO ORDER - EXCEL|MATE PDC

		PDC 02	1	0	1	S	0	0	01
Key: 1: Matched HVSL 2: Matched HVSL									
HVIL: 0: Without HVIL 1: With HVIL									
Voltage: 1: 1000V DC 2: 750V DC 3: 500V DC									
Fuse brand: S: Sinofuse B: Bussmann									
Fuse at position #3           0: Busbar         6: 1           1: 30A         7: 2           2: 35A         8: 2           3: 40A         4: 50A           5: 60A         5: 60A	5A 0A								
Fuse at position #4           0: Busbar         6: 1           1: 30A         7: 2           2: 35A         8: 2           3: 40A         4: 50A           5: 60A         5: 60A	5A 0A								
Nut direction: 01: M4 nut, locate 02: M4 nut, locate									

1. When a single fuse is loaded, the other hole can be loaded with copper bars.

2. When two fuses are loaded, the same brand of fuses shall be selected.



RATING VOLTAGE	SINOFUSE	BUSSMANN
	30 A	35A
1000V	4 0 A	40A
-	50A	50A
	I 5 A	I5A
-	20A	20A
	25A	25A
750V	30 A	30 A
	4 0 A	4 0 A
	50A	50A
	N / A	6 O A
		I 5 A
		20A
		25A
500V	N / A	30 A
		4 0 A
		50A
		60A

POSITIONS 3# AND 4# CAN CARRY BUS BAR OR FUSES

PDC CIRCUIT DIAGRAM

## EXCEL|MATE MCMSD - TECHNICAL CHARACTERISTICS





# **KEY FEATURE**

IP2XB (Socket): Yes

# DESCRIPTION

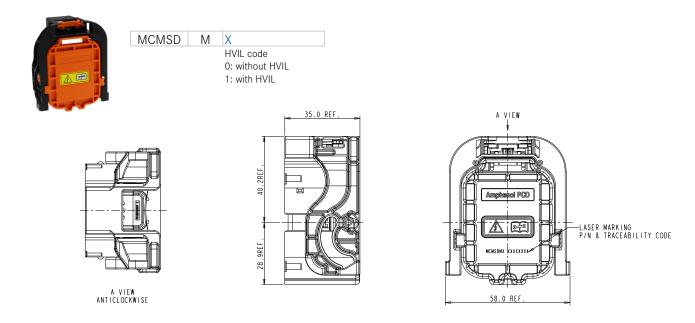
**MC**MSD is an Electric Vehicle-friendly connector that has been mainly designed for Energy Storage.

MECHANICAL			
Mating cycles	≥ 50 cycles		
ELECTRICAL			
Rated current:	350A@ ambient temperature 70°C		
Rated voltage:	1500V (DC)		
Insulation resistance:	200 MΩ Min		
Dielectric withstanding voltage:	4000V AC		
ENVIRONMENTAL			
Ambient temperature:	-40 to 70°C		
Operating temperature:	-40 to 125°C		
Waterproof (mated):	IP67, IP6K9K		
Touch-proof:	IP2XB		
STANDARDS			
RoHS			

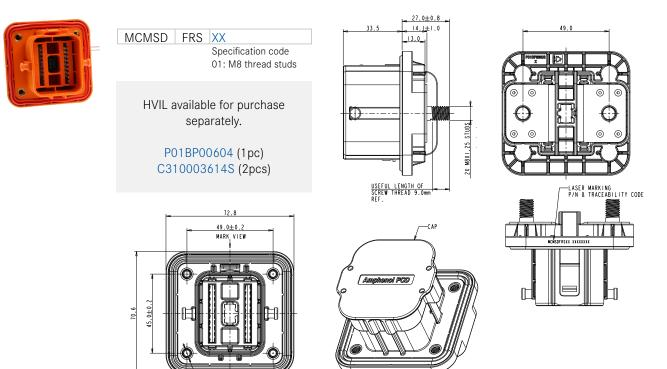


Receptacle's cap

#### PLUG



#### RECEPTACLE



4X M5X0.8 NUT

#### EXCEL|MATE MINI MSD - TECHNICAL CHARACTERISTICS



# **KEY FEATURES**

A two-stage lever provides an HVIL time delay

1 x integrated internal HVIL

Unique cooling structure

Dual-channel design lowers temperature rise

No tools required to unmate

Various fuse ratings

Receptacle can be front or rear mounted

## APPLICATION

It is a tool-free solution for disconnecting the internal high voltage battery pack and protecting it from short circuit.

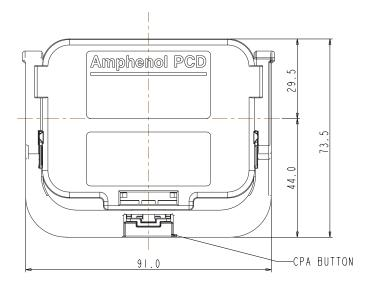
# MECHANICAL

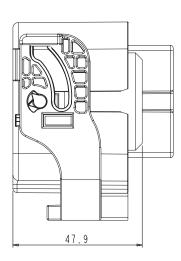
≥ 50 cycles

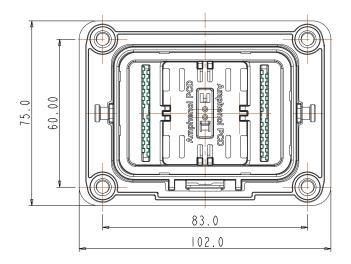
Mating cycles

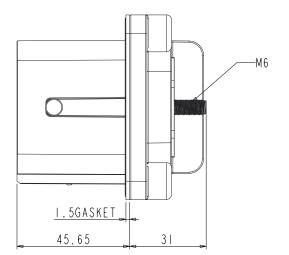
ELECTRICAL				
Fuse specification	up to 400A			
With fuse:				
Rated current	Current is approximately 1/3 the fuse rating (170A Max)			
Rated voltage	600 <b>V</b> to 700V DC			
With shunt:				
Rated current	170A Max			
Rated voltage	1500V DC Max			

ENVIRONMENTAL			
Protection degree	IP67, IP6K9K (mated)		
Ambient temperature	-40°C to 70°C		
Storage temperature	-40°C to 85°C		
Operating temperature	-40°C to 125°C		
Flammability	UL94V0		
STANDARDS			
USCAR-2			
USCAR-37			
LV-215			
RoHS			

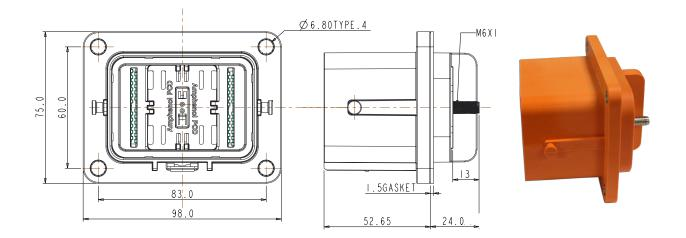




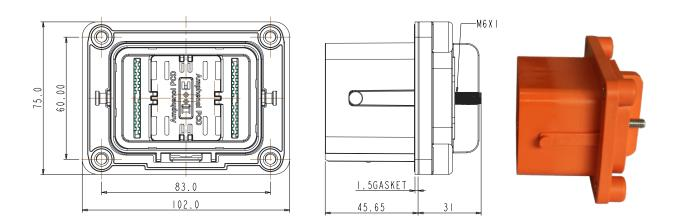




#### FRONT MOUNTED



#### **REAR MOUNTED**



DUST CAP AVAILABLE: P/N: C270006809



# HOW TO ORDER - EXCEL|MATE MINI MSD

# Plug

	MINI MSI	D M	200
Shell type: M: Plug			
Fuse rating current: 080: 80A 100: 100A 125: 125A 160: 160A 200: 200A 250: 250A 315: 315A 350: 350A 400: 400A 000: No fuse needed, can direction	ly use the terr	ninal	
Fuse brand : Bussmann (by default), other bra			IS.

# Receptacle

MINI	MSD	F	000	F
Shell type: <b>F</b> : Receptacle				
Fuse rating current: 000: No fuse needed, can directly use the	e termir	nal		
Flange mounted type : <b>F</b> : Front mounted <b>R</b> : Rear mounted				

#### EXCEL|MATE MINI MSD V - TECHNICAL CHARACTERISTICS

circuit.



MECHANICAL				
Mating cycles	≥ 50 cycles			

APPLICATION

It is a tool-free solution for disconnecting the internal high voltage battery pack and protecting it from short

ELECTRICAL				
Fuse specification	up to 400A			
With fuse:				
Rated current	Current is approximately 1/3 the fuse rating (220A Max)			
Rated voltage	750V DC			
With shunt:				
Rated current	220A Max			
Rated voltage	1500V DC Max			

# **KEY FEATURES**

A two-stage lever provides an HVIL time delay

1 x integrated internal HVIL

Unique cooling structure

Dual-channel design lowers temperature rise

No tools required to unmate

Various fuse ratings

Receptacle can be front or rear mounted

ENVIRONMENTAL				
Protection degree	IP67, IP6K9K (mated)			
Ambient temperature	-40°C to 70°C			
Storage temperature	-40°C to 85°C			
Operating temperature	-40°C to 125°C			
Flammability	UL94V0			
STANDARDS				
USCAR-2				
USCAR-37				
LV-215				
RoHS				

#### HOW TO ORDER - EXCEL|MATE MINI MSD V

Plug: With fuse MINI MSD 2002 Μ Shell type: M: Plug Fuse rating current: 0802: 80A **1002:** 100A 1252: 125A 1602: 160A 2002: 200A 2502: 250A 3152: 315A 3502: 350A 4002: 400A Fuse brand: Bussmann (by default), other brands, please contact us. Plug: With shunt MINI MSD 000 VM Shell type:

VM: Plug, shunt

000: No fuse needed, can directly use the terminal

#### Receptacle

MINI	MSD	V	F	000	F
<ul> <li>V: Built-in gasket seal, row connection</li> <li>V1: Built-in gasket seal, stud connection</li> <li>V2: Flat gasket seal, stud connection</li> </ul>					
Shell type: <b>F</b> : Receptacle					
Fuse rating current: 000: No fuse needed, can directly use th	e termir	nal			
Flange mounted type: <b>F:</b> Front mounted <b>R:</b> Rear mounted (only available for V2)					

V V1 V2







# **KEY FEATURES**

Small in size Removable housing

# DESCRIPTION

• Small in size

Terminal Material

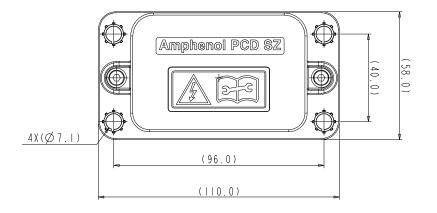
Seal ring material

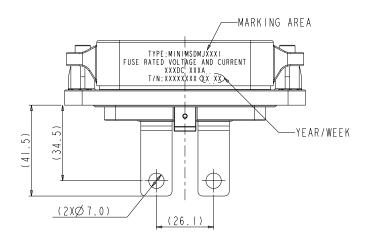
• Removable housing

ELE	CTRICAL	
W	ith fuse	
Version T (plugged version	on):	
80A to 315A	700V DC	
350A & 400A	600V DC	
Version J (screwed version	on):	
80A to 350A	750V DC	
400A	700V DC	
ENVIR	ONMENTAL	
Protection degree	IP67	
·		
MATERIAL		
Plastic shell material	PA66+GF	

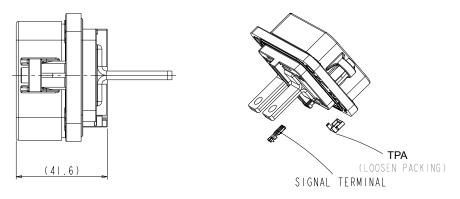
Copper Alloy

Silicone rubber









Signal Terminal (C310003614S) is available for purchase separately.





# **KEY FEATURES**

A two-stage lever provides an HVIL time delay

2 x integrated internal HVIL

Unique cooling structure

Dual-channel design lowers temperature rise

No tools required to unmate

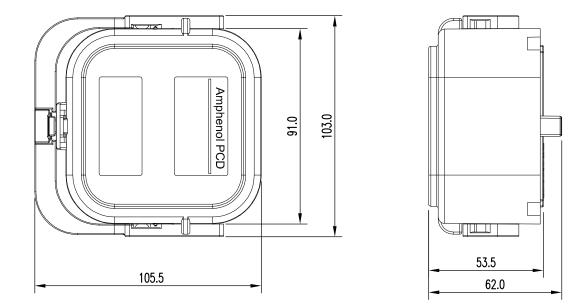
Various fuse ratings

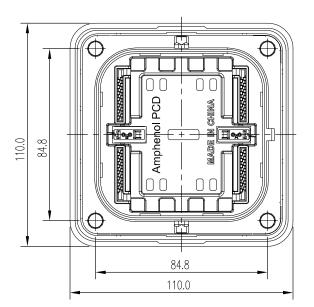
Receptacle can be front or rear mounted

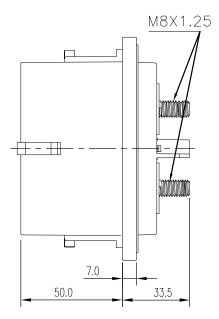
## APPLICATION

It is a tool-free solution for disconnecting the internal high voltage battery pack and protecting it from short circuit.

MECHANICAL				
Mating cycles	≥ 50 cycles			
ELEC	TRICAL			
Fuse specification	up to 630A			
With fuse:				
Rated current	Current is approximately 1/3 the fuse rating			
Rated voltage	500V DC to 600V DC			
With shunt:				
Rated current	260A Max @ Ambient 70°C			
Rated voltage	1000V DC Max			
ENVIRC	NMENTAL			
Protection degree	IP67, IP6K9K (mated)			
Ambient temperature	-40°C to 70°C			
Storage temperature	-40°C to 85°C			
Operating temperature	-40°C to 125°C			
Flammability	UL94V0			
STANDARDS				
USCAR-2				
USCAR-37				
LV-215				
RoHS				

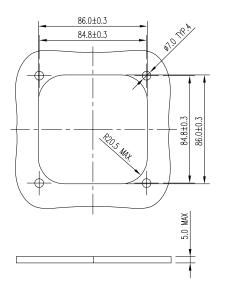







20

## FRONT MOUNTED





#### **REAR MOUNTED**



# HOW TO ORDER - EXCEL|MATE MSD

Plug

	MSD	М	200	1
Shell type: <b>M</b> : Plug				
Fuse rating current: 200: 200A 250: 250A 315: 315A 350: 350A 400: 400A 450: 450A 500: 500A 550: 550A 630: 630A 000: No fuse needed, can directly use the	e termin	al		
Fuse brand: 1: Ferraz 2: Bussmann				

# Receptacle

	MSD	F	000	F
Shell type: F: Receptacle				
Fuse rating current: 000: No fuse needed, can directly use th	e termin	al		
Flange mounted type: <b>F:</b> Front mounted <b>R:</b> Rear mounted				



MSD V is an upgraded version of the standard MSD.

It provides a rated voltage of 800V and a plug with integrated fuse.The other parameters remain unchanged.

# **KEY FEATURES**

A two-stage lever provides an HVIL time delay

2 x integrated internal HVIL

Unique cooling structure

Dual-channel design lowers temperature rise

No tools required to unmate

Various fuse ratings

Receptacle can be front or rear mounted

## APPLICATION

It is a tool-free solution for disconnecting the internal high voltage battery pack and protecting it from short circuit.

MECHANICAL				
Mating cycles	≥ 50 cycles			
ELECTRICAL				
Fuse specification	up to 630A			
With fuse:				
Rated current	Current is approximately 1/3 the fuse rating			
Rated voltage	800V DC			
With shunt:				
Rated current	260A Max @ Ambient 70°C			
Rated voltage	1000V DC Max			
ENVIRONMENTAL				
Protection degree	IP67, IP6K9K (mated)			
Ambient temperature	-40°C to 70°C			
Storage temperature	-40°C to 85°C			
Operating temperature	-40°C to 125°C			
Flammability	UL94V0			
STANDARDS				
USCAR-2				
USCAR-37				
LV-215				
RoHS				

# HOW TO ORDER - EXCEL|MATE MSD V

Plug

	MSD V	М	200
Shell type: <b>M:</b> Plug			
Fuse rating current: 200: 200A 250: 250A 315: 315A 350: 350A 400: 400A 450: 450A 500: 500A 550: 550A 630: 630A 000: No fuse needed, can directly us	se the termina	al	

#### Fuse brand:

Bussmann (by default), other brands, please contact us.

# Receptacle

	MSD V	1	F	000	F
Contact: <b>1:</b> Improved contact conductivity					
Shell type: <b>F:</b> Receptacle					
Fuse rating current: 000: No fuse needed, can directly use the	he termin	al			
Flange mounted type: <b>F:</b> Front mounted <b>R:</b> Rear mounted					

## EXCEL|MATE MSD XL - TECHNICAL CHARACTERISTICS



It is a tool-free solution for disconnecting the internal high voltage battery pack and protecting it from short circuit.			
М	ECHANICAL		
Mating cycles	≥ 500 cycles		
E	LECTRICAL		
Fuse specification	up to 630A		
With fuse:			
Rated current	300A		
Rated voltage	1000V DC		
With shunt:			
Rated current	350A		
Rated voltage	1500V DC Max		
	·		
ENV	IRONMENTAL		
Protection degree	IP67, IP6K9K (mated)		
Ambient temperature	-40°C to 70°C		
Storage temperature	-40°C to 85°C		
Operating temperature	-40°C to 125°C		
Flammability	UL94V0		
STANDARDS			
USCAR-2			
USCAR-37			
LV-215			
RoHS			

APPLICATION

# **KEY FEATURES**

1 x integrated internal HVIL

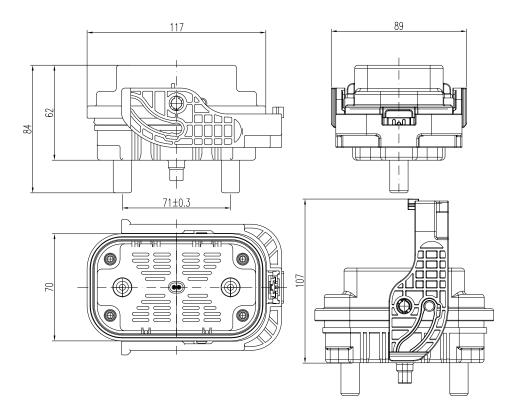
Unique cooling structure

High current contacts with Amphenol Radsok technology

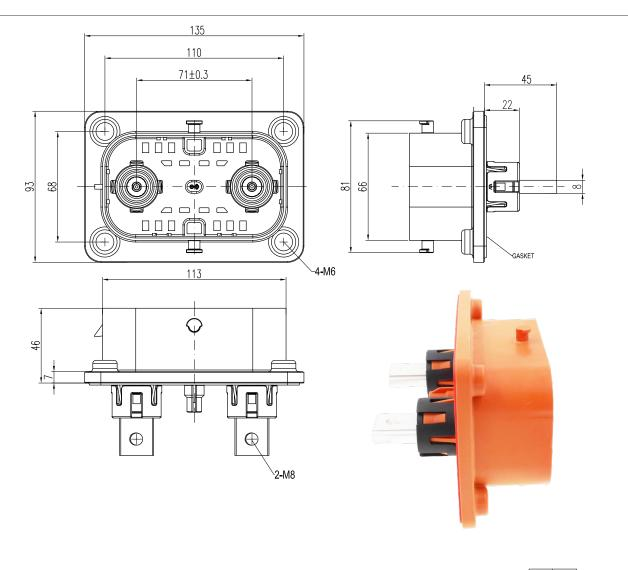
No tools required to unmate

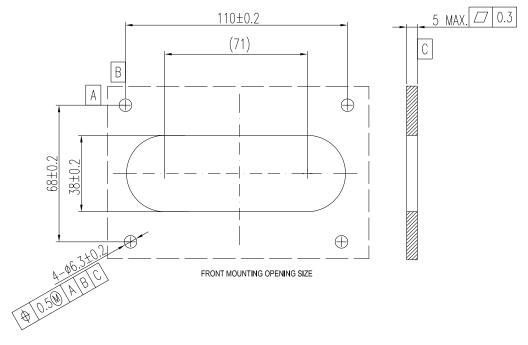
Various fuse ratings

Receptacle can be front or rear mounted

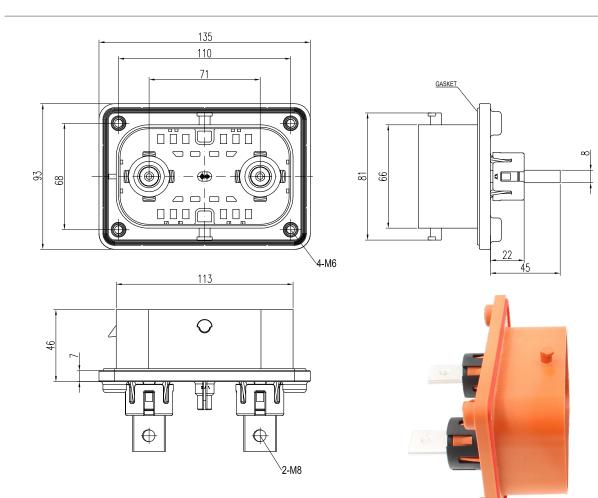


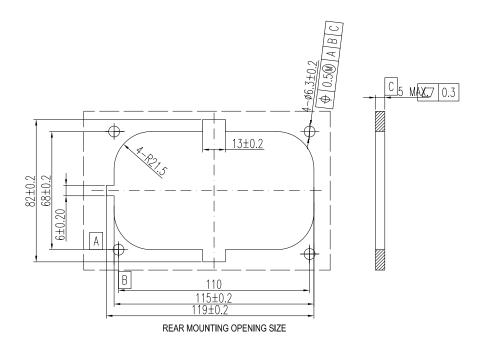
#### FRONT MOUNTED





## REAR MOUNTED





#### HOW TO ORDER - EXCEL|MATE MSD XL

Plug MSD XL 200 Μ Shell type: M: Plug Fuse rating current: 160:160A 200: 200A 250: 250A 315: 315A 350: 350A **400:** 400A 450: 450A **500:** 500A 550: 550A 630: 630A 000: No fuse needed, can directly use the terminal Fuse brand : Bussmann (by default), other brands, please contact us.

## Receptacle

	MSD XL	F	000	F
Shell type: <b>F:</b> Receptacle				
Fuse rating current: 000: No fuse needed, can directly use	the termin	al		
Flange mounted type: <b>F:</b> Front mounted <b>R:</b> Rear mounted				





# **KEY FEATURE**

IP67 (unmated sockets): Yes

DES	CRI	PT	ON	

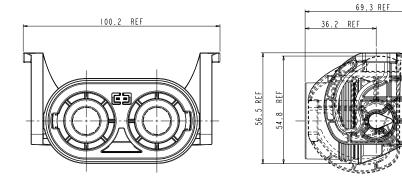
**CHD** has been designed for high-power charging in harsh environments.

MECHANICAL			
Mating cycles	≥ 50 cycles		
ELECTRICAL			
Rated Current:	500A		
Rated voltage:	1500V (DC)		
Shielding:	Yes		
ENVIRONMENTAL			
Operating temperature:	-40 to 125°C		
Ambient temperature:	-40 to 70°C		
Waterproof (mated):	IP67, IP6K9K		
IP67 (unmated sockets):	Yes		
Touch-proof:	IP2XB		
Salt spray:	500h Min		
MATERIAL			
Housing:	Alluminium alloy		
Contacts:	copper alloy, silver plating		

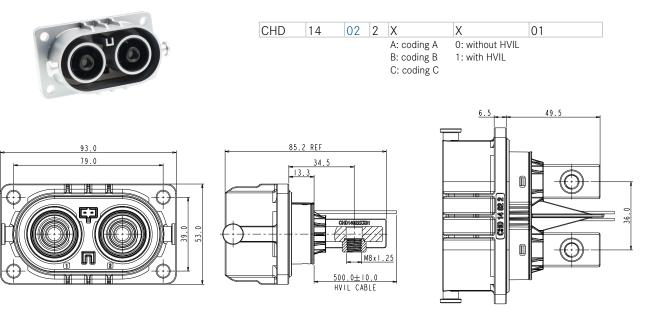
#### PLUG



CHD 14 06 2 N 1 1 SC► with power terminal & with HVILCHD 14 06 2 N 0 0 SC► without power terminal & without HVIL



RECEPTACLE





#### Amphenol PCD Shenzhen

Building C Dagang Industrial Zone Guangming District Shenzhen 518132 China

Tel.: +86 755-8173-8000

Email: inquiry@amphenolpcd.com.cn

www.amphenolpcd.com.cn

Notes:

Amphenol PCD Shenzhen has made every effort to ensure that the information contained in this catalog is accurate at the time of publication. Specifications or information stated in this publication are subject to change without notice.

Amphenol PCD Shenzhen reserves the right to clarify this catalog.