
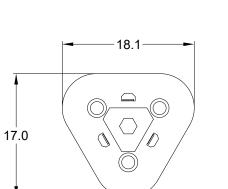
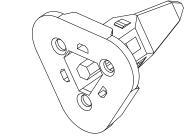
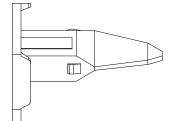
	TITLE:	S-WEDGELOCK, 3 POSITION, 1939-KEY, AT SERIES	DWG NO:	AW3S-1939	REV: A4	<sup>SH:</sup> 1	<sup>OF:</sup> 1	
--	--------	--	---------	-----------	---------	------------------	------------------	--

	REVISIONS							
REV	ECO	DESCRIPTION	DATE	BY	APPR			
A3		RELEASE NEW DWG FORMAT	18DEC13	JARRY				
A4	-	REVISE DIME NSION, 20.6 WAS 20.2	11SEP20	KEVIN	TOMMY			









NOTES: UNLESS OTHERWISE SPECIFIED

1. MATERIAL: THERMOPLASTIC; COLOR: BLUE

2. RoHS COMPLIANT

3. CAVITIES: 3

4. KEYED: 1939

5. USE WITH CONNECTORS AT06-3S\* (\* = MODIFICATIONS AND/OR COLORS)

6. ALL DIMENSIONS ARE FOR REFERENCE USE ONLY.

	AW3	S-1939								
QUANTITY	IUMBER		DESCRIPTION				ITEM			
MATERIALS LIST										
UNLESS OTHERWISE SPECIFIED   1) All dimensions are in metric(mm).   2) Tolerances are as follows:   1 PL DEC ±0.30   2 PL DEC ±0.13   3 PL DEC ±0.08   4 Angles ±1°		SIGN	IGNATURES DATE			Amphopol				
		DRAWN:	KEVIN	11SEP20	Amphenol					
		CHECKED:	ORION	11SEP20	Sine Systems - www.amphenol-sine.com					
3) Note reference = X		ENGINEER:			44724 Morley Drive					
MATERIAL SPECIFICATIONS:		APPROVAL:	TOMMY	11SEP20	Clinton Township, MI 48036					
	CUSTOMER:			S-WEDGELOCK, 3 POSITION 1939-KEY, AT SERIES						
	THIS DRAWING IS SUPPLIED FOR INFORMATION ONLY, DESIGN FEATURES.									
PROCESS SPECIFICA			A	C-	DWG NO:	3S-1939		REVISION A4		
NEXT ASS'Y:				SCALE: N	ONF		SHEET	1	OF 1	